

CITY OF CLEVELAND INFLUENZA WATCH

January 20, 2023 MMWR Week 2 January 8th – January 14th, 2023

Week 2 Highlights

The weekly Influenza Watch summarizes the flu surveillance in the City of Cleveland. The metrics in this report include the number and percentage of emergency department visits for influenza-like illness, confirmed hospitalizations for the flu, and the deaths each week due to pneumonia and influenza.

- This week, flu activity is "Low".
- 1.38% of emergency department visits were for flu-like illness.
- There were 11 confirmed cases of influenza-associated hospitalizations (IAH) that were reported this week. 457 hospitalizations due to the influenza have occurred so far this season.
- 6.70% of the deaths reported this week were due to pneumonia. There was not an influenza death reported this week and nine influenza deaths so far this season.
- Influenza A is the predominant strain. This year's vaccine is a good match for the circulating strain of Influenza A.

Flu Intensity



Seasonal Flu Intensity

Oct	Nov	Dec	Jan	Feb Mar	Apr	May
40 41 4	2 43 <mark>44</mark> 45 <mark>46 47</mark>		<mark>52</mark> 1 2 3 4	1 5 6 7 8 9 1	0 11 12 13 14 15	16 17 18 19 20

Influenza (Flu) Intensity Indicators	This Week n (%)	Activity Compared to Last Week	Season Total n (%)
Emergency Department Visits for Influenza-Like Illnesses	65 (1.38%)	-0.25%	2,351 (2.94%)
Confirmed Influenza Hospitalizations [¥]	11	-11	457
Pneumonia- & Influenza-Related Deaths	26 (6.70%)	+7	245 (5.57%)

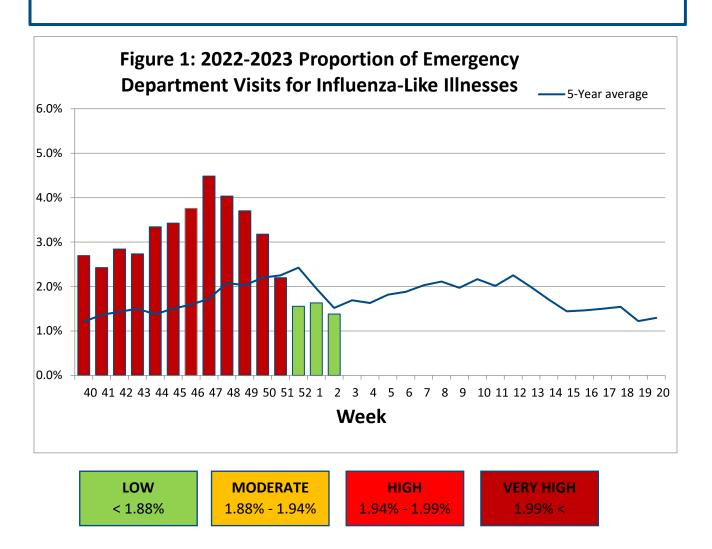
^{*}Deaths represent all deaths for Cuyahoga County. All other data presented are City of Cleveland-specific Data are preliminary and subject to change as more information is gained.

The three indicators for calculating the intensity thresholds are based <u>on 2017 methodology from the Centers for Disease Control and Prevention.</u>

CITY OF CLEVELAND INFLUENZA WATCH

January 20, 2023 MMWR Week 2 January 8th – January 14th, 2023

Influenza-Like Illnesses



The proportion of emergency department visits this week for influenza-like illnesses is below the low threshold and lower than the 5-year average. This week 43% of visits were among males. Among those who made an emergency department visits for flu-like illness; 32% of visits were Black or African American individuals, 28% were among White individuals and 40% of visits were among other racial groups. 28% of visits were among Hispanic or Latin individuals. The median age this week is 10 years.

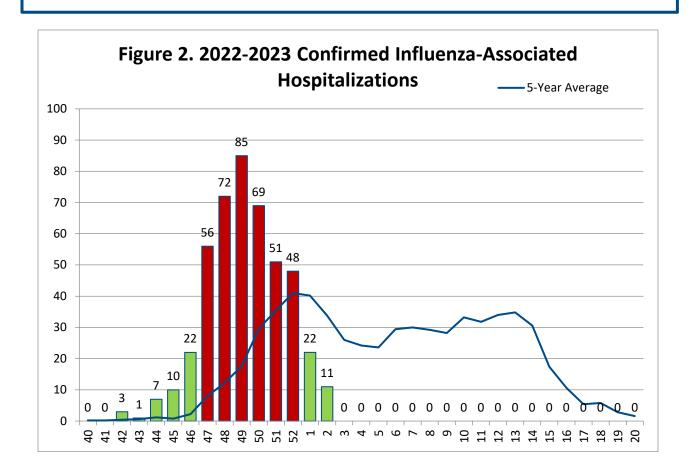
Data Source: Health Monitoring Systems: EpiCenter 3.5.18. Data extracted on 1/18/2023. Low, Moderate, and High intensity thresholds are defined as the 50%, 90%, and 99% Confidence Intervals, respectively, based on the 5-Year Average of previous seasons

Fax: 216-664-6159

CITY OF CLEVELAND INFLUENZA WATCH

January 20, 2023 MMWR Week 2 January 8th – January 14th, 2023

Influenza-associated Hospitalizations



There were 11 influenza-associated hospitalizations (IAH) this reporting week. This is a low number of influenza-associated hospitalizations and lower than what we have seen at this point in previous flu seasons. 55% of influenza-associated hospitalizations this week were among Cleveland residents age 60 years and older. There have been 457 influenza-associated hospitalizations so far this season.

Data Source: Ohio Department of Health: Ohio Disease Reporting System. Data extracted on 1/19/2023. Data are preliminary and subject to change as more information is gained.

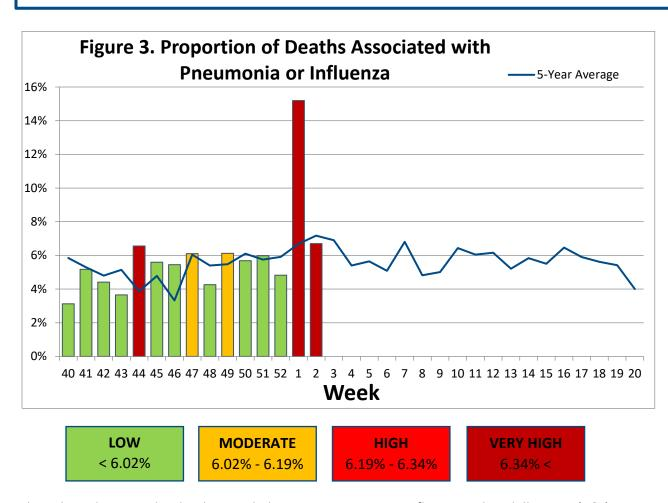
Low, Moderate, and High intensity thresholds are defined as the 50%, 90%, and 99% Confidence Intervals, respectively, based on the 5-Year Average of previous seasons.

Fax: 216-664-6159

CITY OF CLEVELAND INFLUENZA WATCH

January 20, 2023 MMWR Week 2 January 8th – January 14th, 2023

Pneumonia- & Influenza-Associated Deaths*



There have been 26 deaths this week due to pneumonia or influenza-related illnesses (P&I), which was 6.70% of all deaths during that week. This is a very high percentage of deaths due to pneumonia or influenza, and an elevated death count. This week, the data shows there was not an influenza specific-related death keeping the season total at nine. The proportion of P&I deaths is at the low threshold this week. Most of the P&I deaths this reporting week were among residents 45 years and older; however, there was one pediatric pneumonia associated death.

Data Source: Cleveland Department of Public Health Department of Vital Statistics. Data compiled on 1/17/2023. Data are preliminary and subject to change as more information is gained.

*Deaths represent all deaths for Cuyahoga County. All other data presented are City of Cleveland-specific. Low, Moderate, and High intensity thresholds are defined as the 50%, 90%, and 99% Confidence Intervals, respectively, based on the 5-Year Average of previous seasons.

Fax: 216-664-6159