

# CITY OF CLEVELAND INFLUENZA WATCH

January 6, 2023 MMWR Week 52 December 25<sup>th</sup>, 2022 – December 31<sup>st</sup>, 2022

### Week 52 Highlights

The weekly Influenza Watch summarizes the flu surveillance in the City of Cleveland. The metrics in this report include the number and percentage of emergency department visits for influenza-like illness, confirmed hospitalizations for the flu, and the deaths each week due to pneumonia and influenza.

- This week, flu activity is "moderate".
- 1.56% of emergency department visits were for flu-like illness.
- There were 40 confirmed cases of influenza-associated hospitalizations (IAH) that were reported this week. 414 hospitalizations due to the influenza were reported so far this season.
- 4.82% of the deaths reported were due to pneumonia. There was one influenza death reported this week and eight influenza deaths so far this season.
- Influenza A is the predominant strain. This year's vaccine is a good match for the circulating strain of Influenza A.

#### Flu Intensity



#### Seasonal Flu Intensity

Oct	Nov	Dec	Jan	Feb	Mar A	pr	May
40 41 42	43 44 45 46	47 48 49 50 51 5	2 1 2 3	4 5 6 7 8	9 10 11 12 13	14 15 16 1	.7 18 19 20

Influenza (Flu) Intensity Indicators	This Week n (%)	Activity Compared to Last Week	Season Total n (%)
Emergency Department Visits for Influenza-Like Illnesses	73 (1.56%)	-0.64%	2,202 (3.14%)
Confirmed Influenza Hospitalizations <sup>¥</sup>	40	-8	414
Pneumonia- & Influenza-Related Deaths	15 (4.82%)	-3	200 (5.14%)

<sup>\*</sup>Deaths represent all deaths for Cuyahoga County. All other data presented are City of Cleveland-specific Data are preliminary and subject to change as more information is gained.

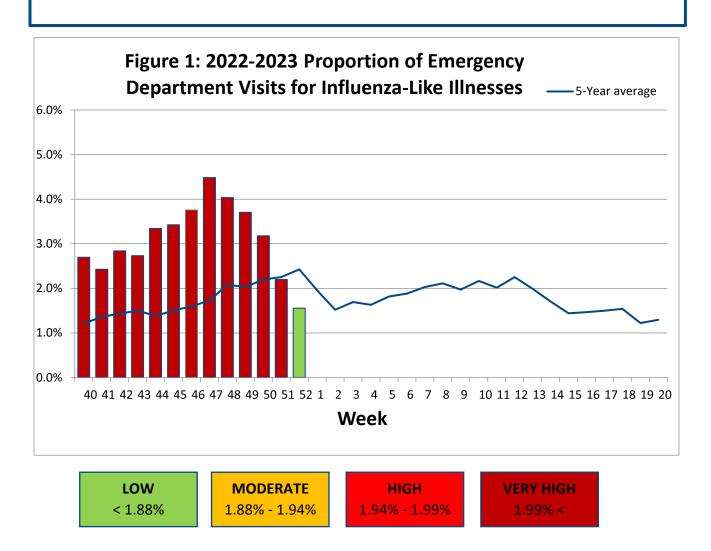
Fax: 216-664-6159

The three indicators for calculating the intensity thresholds are based on 2017 methodology from the Centers for Disease Control and Prevention

# CITY OF CLEVELAND INFLUENZA WATCH

January 6, 2023 MMWR Week 52 December 25<sup>th</sup>, 2022 – December 31<sup>st</sup>, 2022

### Influenza-Like Illnesses



The proportion of emergency department visits this week for influenza-like illnesses is below the low threshold and lower than the 5-year average. This week 45% of visits were among males. Among those who made an emergency department visits for flu-like illness, 37% of visits were Black or African American individuals; 34% were among White individuals; and 28% of visits were among other racial groups. 25% of visits were among Hispanic or Latin individuals. The median

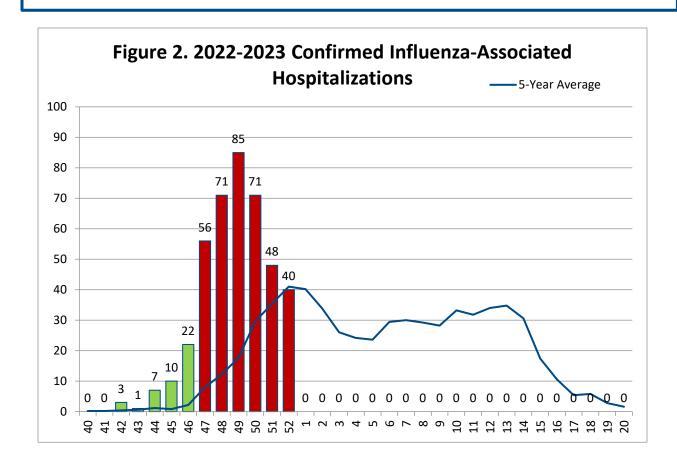
Data Source: Health Monitoring Systems: EpiCenter 3.5.18. Data extracted on 1/4/2023. Low, Moderate, and High intensity thresholds are defined as the 50%, 90%, and 99% Confidence Intervals, respectively, based on the 5-Year Average of previous seasons

Fax: 216-664-6159

# CITY OF CLEVELAND INFLUENZA WATCH

January 6, 2023 MMWR Week 52 December 25<sup>th</sup>, 2022 – December 31<sup>st</sup>, 2022

### **Influenza-associated Hospitalizations**



There were 40 influenza-associated hospitalizations (IAH) this reporting week. This is high number of influenza-associated hospitalizations, but not unexpected based on what we have seen at this point in previous flu seasons. Half of influenza-associated hospitalizations this week were among Cleveland residents age 60 years and older. There have been 414 influenza-associated hospitalizations so far this season.

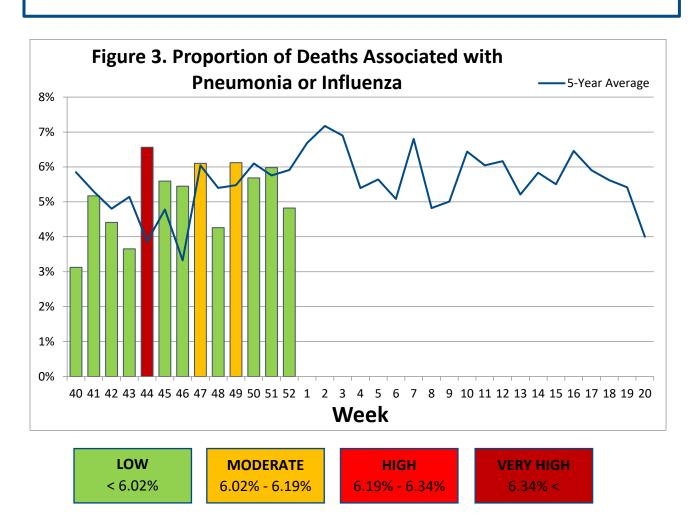
Data Source: Ohio Department of Health: Ohio Disease Reporting System. Data extracted on 1/5/2023. Data are preliminary and subject to change as more information is gained.

Low, Moderate, and High intensity thresholds are defined as the 50%, 90%, and 99% Confidence Intervals, respectively, based on the 5-Year Average of previous seasons.

# CITY OF CLEVELAND INFLUENZA WATCH

January 6, 2023 MMWR Week 52 December 25<sup>th</sup>, 2022 – December 31<sup>st</sup>, 2022

### Pneumonia- & Influenza-Associated Deaths\*



There have been 15 deaths this week due to pneumonia or influenza-related illnesses (P&I), which was 4.82% of all deaths during that week. This week, the data shows there was one influenza specific-related death bringing the season total to eight. The proportion of P&I deaths is at the low threshold this week. Although most of the P&I deaths were among residents 45 years and older, there was one pediatric influenza death.

Data Source: Cleveland Department of Public Health Department of Vital Statistics. Data compiled on 1/3/2023. Data are preliminary and subject to change as more information is gained.

Low, Moderate, and High intensity thresholds are defined as the 50%, 90%, and 99% Confidence Intervals, respectively, based on the 5-Year Average of previous seasons.

<sup>\*</sup>Deaths represent all deaths for Cuyahoga County. All other data presented are City of Cleveland-specific.