February 22, 2019 Week 7 Ending 02/16/2019

The purpose of the weekly *Influenza Watch* is to summarize current influenza surveillance in the City of Cleveland. *Please note that reported weekly data are preliminary and may change due to delayed submissions and additional laboratory results.*

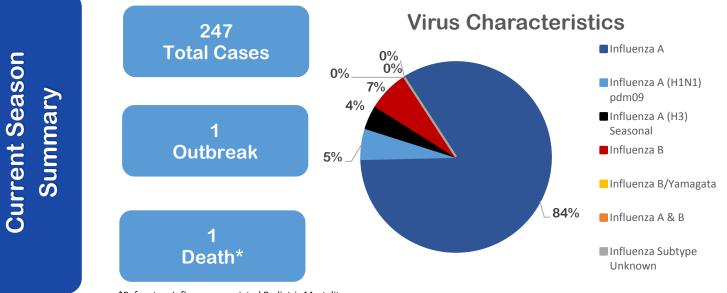
Report Contents

Page 1: Overview & Summary Page 2: Virus Characteristics Page 3-5: Trend Graphs Page 6: Reporting Information



Current Week (ending 02/16/2019)

- 20 new influenza diagnoses reported this week
- Influenza-like-illness (ILI) among emergency department visits: Elevated
- 1 influenza-associated pediatric mortality reported this week
- 30% of influenza hospitalizations are male, 70% female.



*Refers to a Influenza-associated Pediatric Mortality

Previous Week (ending 02/09/2019)

- 22 new influenza diagnoses reported this week
- Influenza-like-illness (ILI) among emergency department visits: Elevated
- 0 influenza-associated pediatric mortalities reported this week
- 43% of influenza hospitalizations are male, 57% female.

Katie Romig, kromig@city.cleveland.oh.us Cleveland Department of Public Health 75 Erieview Plaza, Floor 3 Cleveland, Ohio 44114 Office: 216-420-7743 Fax: 216-664-6159

O

0

Influenza Activity in Ohio and City of Cleveland

Influenza activity was classified as "widespread" throughout Ohio during Week 7 (ending 02/16/2019). Through Week 7 of this influenza season, Ohio Department of Health (ODH) reported two (2) pediatric influenza-associated mortalities among patients under age 18 years. Public health surveillance data sources indicate low intensity for influenza-like illness (ILI) in outpatient settings reported by Ohio's sentinel providers. Ohio Department of Health has reported an additional 534 influenza-associated hospitalizations this week, bringing the season (2018-2019) total to 3178 influenza-associated hospitalizations. State, Regional and National data is provided by the Ohio Department of Health, <u>ODH Influenza Activity</u> <u>Summary MMWR 7.</u>

In the City of Cleveland activity slightly decreased from Week 6 (ending 2/09/2019). More than one peak of activity may be seen during influenza season, so **any City resident over 6 months of age who has not been vaccinated this season should get the shot now to protect themselves from influenza**.

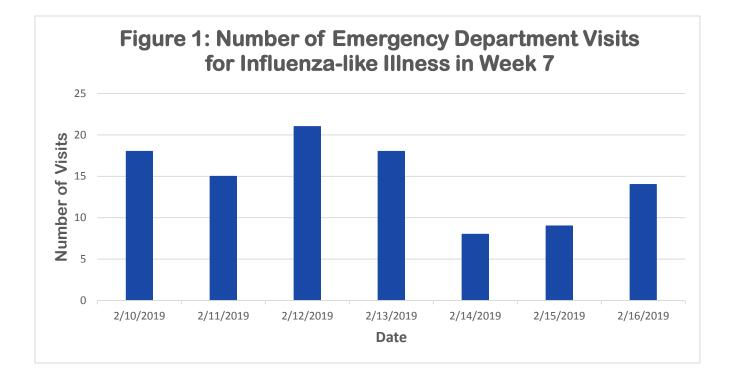
Influenza Detections Reported, 2018-2019*				
Positive Test Type/Subtype	Week 7	Total To-Date		
Influenza A†	17	206		
Influenza A (H1N1) Pandemic 2009	3	14		
Influenza A (H3) Seasonal	0	10		
Influenza B†	0	17		
Influenza B/Victoria	0	0		
Influenza B/Yamagata	0	0		
Influenza A/B†	0	0		
Influenza Subtype Unknown	0	0		
Total	20	247		

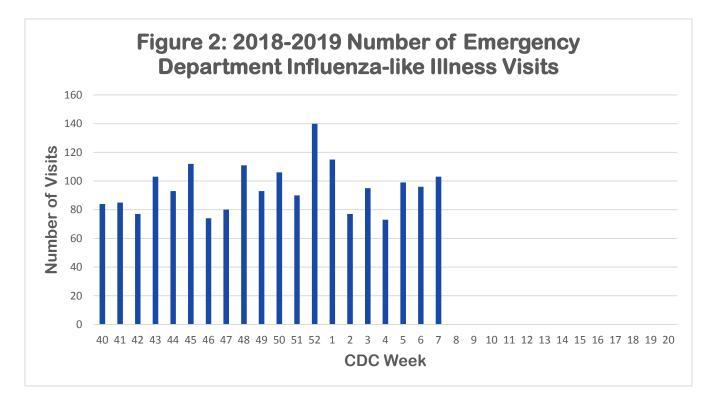
*Data from CDC Week 40 to Week 15.

⁺No further characterization performed.

Note: Totals may change due to further laboratory findings

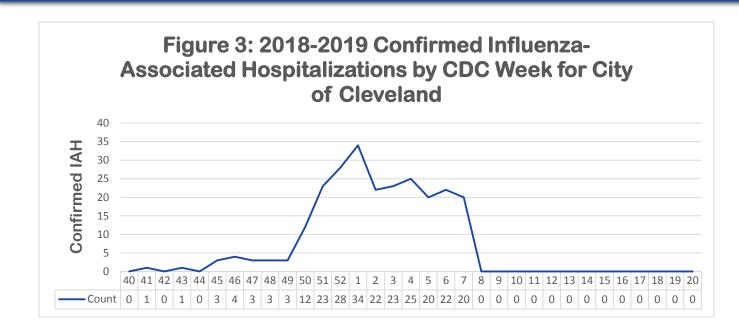
February 22, 2019 Week 7 Ending 02/16/2019

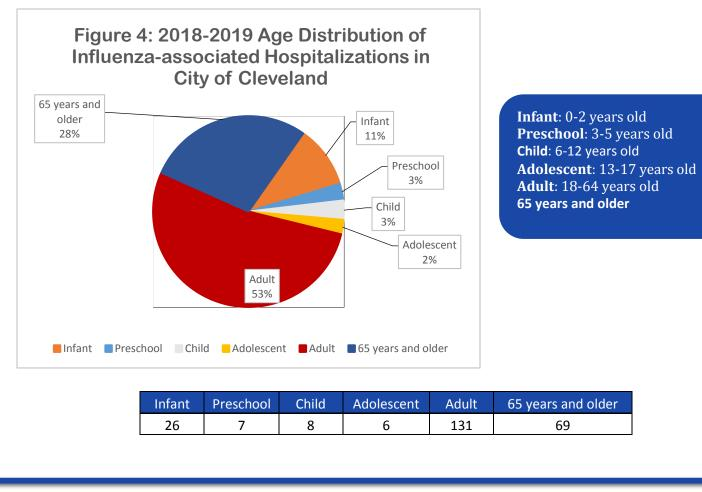




Katie Romig, kromig@city.cleveland.oh.us Cleveland Department of Public Health 75 Erieview Plaza, Floor 3 Cleveland, Ohio 44114 Office: 216-420-7743 Fax: 216-664-6159

February 22, 2019 Week 7 Ending 02/16/2019

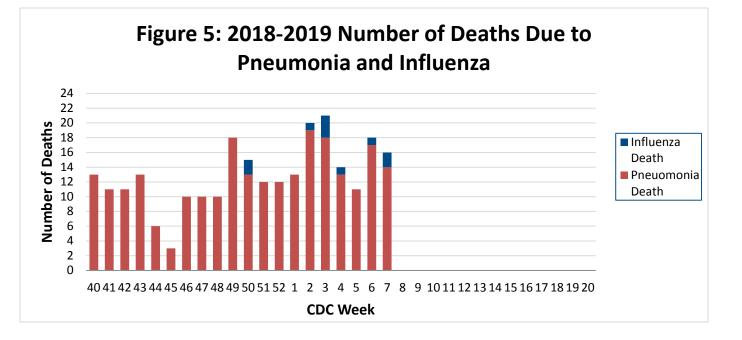




Katie Romig, kromig@city.cleveland.oh.us Cleveland Department of Public Health 75 Erieview Plaza, Floor 3 Cleveland, Ohio 44114 Office: 216-420-7743 Fax: 216-664-6159

Page 4 of 6

February 22, 2019 Week 7 Ending 02/16/2019



Pneumonia and Influenza Deaths, 2018-2019*					
Age Category	Week 7		Total To-Date		
	Pneumonia	Influenza	Pneumonia	Influenza	
Under 1	0	0	1	0	
1-14 years	0	1	0	1	
15-24 years	0	0	2	0	
25-44 years	1	0	7	1	
45-64 years	0	1	39	2	
65-74 years	4	1	55	3	
75 years and older	9	0	141	4	
Unknown	0	0	0	0	
Total	14	3	245	11	

*Data from CDC Week 40 to Week 15.

[†]Data from Cleveland Department of Health Vital Statistics Department.

Note: Totals may change due to further laboratory findings

Note 2: Location of death is in Cleveland, Ohio - not home residence location.

Katie Romig, kromig@city.cleveland.oh.us Cleveland Department of Public Health 75 Erieview Plaza, Floor 3 Cleveland, Ohio 44114 Office: 216-420-7743 Fax: 216-664-6159

Page 5 of 6

February 22, 2019 Week 7 Ending 02/16/2019

Influenza Reporting in the City of Cleveland

Local providers are encouraged to report laboratory positive influenza detections to Katie Romig, Chief Epidemiologist by FAX 216-664-6159. Please fax a <u>Case Report</u> Form and/or a printed laboratory result, and indicate if the patient was admitted to the hospital, and/or is a resident of a congregate living facility.

For questions regarding the influenza watch summary please call Katie Romig at 216-420-7743 or email to: <u>kromig@city.cleveland.oh.us</u>

Resources

Ohio Department of Health <u>Influenza</u> City of Cleveland Department of Public Health <u>Flu Reports</u> Center for Disease Control and Prevention Influenza Surveillance <u>Weekly Report</u>

Source/Reference: San Diego County Influenza Watch