#### CUYAHOGA COUNTY PUBLIC HEALTH COLLABORATIVE



CUYAHOGA COUNTY BOARD OF HEALTH YOUR TRUSTED SOURCE FOR PUBLIC HEALTH INFORMATION





# WEEKLY INFLUENZA SURVEILLANCE REPORT January 11 - January 17, 2015 (MMWR Week 2)

### Highlights

Flu activity is at 'moderate low' this week. The guidelines are here: http://www.ccbh.net/flu-weekly-surveillance-report/

10 county residents died due to flu this week; 26 such deaths this flu season. Pneumonia-related deaths accounted for 7.3% of all deaths.

14 confirmed cases of flu associated hospitalizations were reported this week and 63 reported cases for week 1.

Almost 160 emergency room visits due to flu like illness this week; week total was above the 5-year median.

Percentage of doctor's visits for flu like symptoms provided by athenahealth decreased for the 4<sup>th</sup> straight week.

#### Local Flu Activity Dashboard (All data are preliminary and may change as updated information are received.)

Current Week Flu Activity				Oct		Nov			Dec			Jan			Feb			Mar				Apr		1	May	
	X		Weekly	40 41 4	42 43	44 45	46 47	7 48	49 50	) 51	52 53	1	2 3	4	5 (	57	8	9 1	0 11	12	13 1	4 15	16	17 1	8 19	20
Low	/ Mod	High	Intensity																							

#### Table 1. Cuyahoga County Influenza Data Dashboard

Influenza (Flu) Indicator	Current Activity Level	Activity Compared to Last Week	# Weeks <sup>123</sup>	2014-2015 Season Total/Trend				
Percent of pneumonia deaths & number of flu related deaths - [Fig 1]	Pneumonia: 7.3%	30.4%	▲ 1	Slightly above 5-year median. 31 flu deaths this season.				
	Flu: 10 deaths	Stable	•1					
Influenza like illness (ILI) doctor	Cuyahoga: 2.78%	(42.7%)	▼2	athena ILI visits up wks 43-52.				
visits [Fig 2]	athenahealth: 0.54%	(35.4%)	▼3	Sentinel data similar to athena.				
Flu associated hospitalizations [Fig 3]	14	(49)	▼5	N=1,442; Highest season total.				
School absenteeism due to <b>ILLNESS</b>	Cleveland: N/A	N/A	N/A	Most locations trending				
<b>ONLY</b> – [Fig 4A]	Northeast: 1.4%	(58.8%)	▼1	higher in the past four weeks				
	Northwest: N/A	N/A	N/A	and starting to trend higher than the 5-year median.				
	Southeast: 1.9%	(17.4%)	01	than the 5 year median.				
	Southwest: 2.6%	(16.1%)	•1					
School absenteeism due to ALL	Northeast: 2.5%	(24.2%)	▼1	Most locations trending				
CAUSES – [Fig 4B]	Northwest: 3.8%	8.6%	•1	higher than the 5-year				
	Southeast: 1.4%	N/A	N/A	median in the past month.				
	Southwest: 2.2%	N/A	N/A					
	Sentinel: 3.7%	(51.9%)	▼1					
Emergency room visit due to ILI [Fig 5]	2.3%	(11.5%)	▼3	Well above 5-year median.				
Sales of over-the-counter medications used to treat ILI. [Fig 6]	378	(31.0%)	▼1	Above 5 yr median. Avg ~ 410				
Congestion & cough complaints [Fig 8]	833	(21.9%)	▼3	Near 3 yr median. Avg ~ 950				
Vomiting & nausea complaints [Fig 9]	800	(1.2%)	01	Above 3 yr median. Avg ~ 690				
Diarrhea complaints [Fig 10]	260	(8.5%)	•1	Above 3 yr median. Avg ~ 200				

<sup>1</sup>Due to small percentages in figures 1-2, 4A, & 4B, caution should be used while interpreting the 'Activity Compared to Last Week' box.

<sup>2</sup>For figures 1,2,4a & 4b,  $\blacktriangle$  = (Increase  $\ge 20\%$ ),  $\blacksquare$  = (Decrease  $\ge -20\%$ ),  $\bigcirc$  = Stable (-19.9% to +19.9%)

<sup>3</sup>For figures 5-6 & 8-10,  $\blacktriangle$  = (Increase  $\ge 10\%$ ),  $\blacktriangledown$  = (Decrease  $\ge -10\%$ ),  $\bigcirc$  = Stable (-9.9% to +9.9%)

CUYAHOGA COUNTY PUBLIC HEALTH COLLABORATIVE



CUYAHOGA COUNTY BOARD OF HEALTH YOUR TRUSTED SOURCE FOR PUBLIC HEALTH INFORMATION





## WEEKLY INFLUENZA SURVEILLANCE REPORT January 11 - January 17, 2015 (MMWR Week 2) Flu Summary

This report is intended to provide an overview of influenza related activity occurring in Cuyahoga County while providing some information on state activity that is one week behind the current week. It will be published on a weekly basis and can be found at the following website: <u>http://www.ccbh.net/flu-weekly-surveillance-report/</u>

Note: Data are provisional and subject to change. Updates will be included in future reports.

#### Pneumonia and Influenza (P&I) Mortality

7.3% of all deaths reported to the Cleveland Bureau of Vital Statistics were due to pneumonia. Adults 75 years old and older accounted for 60.7% of all pneumonia related deaths. Ten influenza related deaths occurred this week (**Figure 1**). Twenty-six of the 31 flu related deaths reported this flu season were Cuyahoga County residents.

#### Influenza-Like Illness (ILI) Reports

One ILI sentinel provider reported 2.78% of patients had ILI symptoms this week. Athenahealth reported that 0.54% of patients had flu-like symptoms this week and 0.84% for week 1 (**Figure 2**). ILI is defined as a fever ( $\geq 100^{\circ}$  F), and cough <u>and/or</u> sore throat.

#### Influenza-Associated Hospitalizations and Influenza-Associated Pediatric Mortality

Fourteen confirmed cases of influenza-associated hospitalization in Cuyahoga County were reported this week, 63 cases for week 1, 161 cases for week 53, 232 cases for week 52, 288 cases for weeks 51 and 299 cases for week 50 (**Figure 3**). One thousand six hundred twenty three statewide confirmed influenza associated hospitalizations in week 1. Four statewide pediatric flu related deaths occurred in this flu season.

#### School Absenteeism

Participating schools in Cuyahoga County reported the percentage (median = 2.2%) of absenteeism *due to any illness* on Tuesday (Figure 4A). Figure 4B shows the total absenteeism *due to any reason* (median = 3.2%).

#### **Emergency Department (ED) visits and Over-the-Counter Medication Sales**

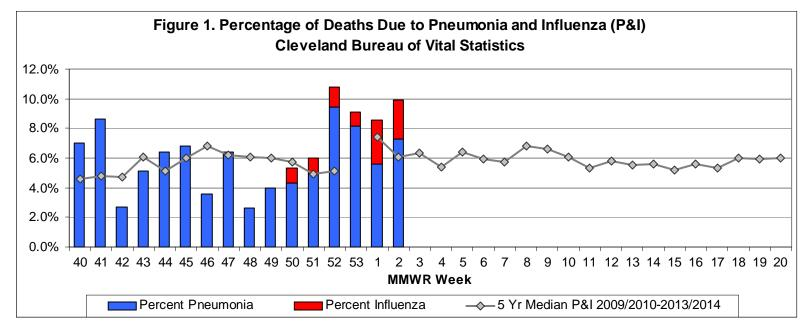
2.3% of all ED visits were for fever + ILI symptoms. Approximately 20 <u>more</u> patients visited EDs for fever and ILI symptoms this year compared to 2014 (**Figure 5**). **Figure 6** shows approximately 145 <u>more</u> OTC products per drugstore were purchased this year than in the same period in 2014.

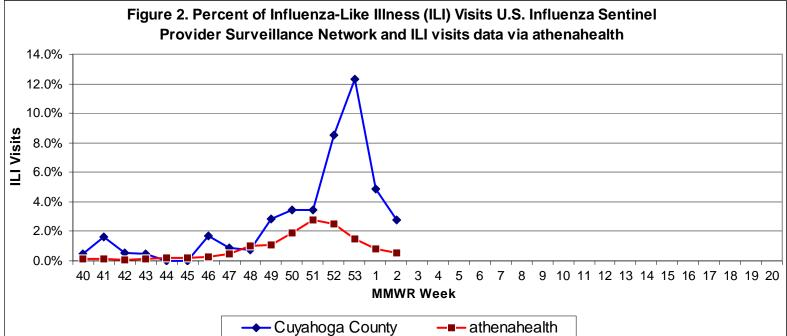
Three other maps show, by zip code, the frequency of ED visits for three symptoms that are common during the fall and winter seasons and are of interest to the general public: congestion and cough (**Figure 8**), vomiting and nausea (**Figure 9**), and diarrhea (**Figure 10**).

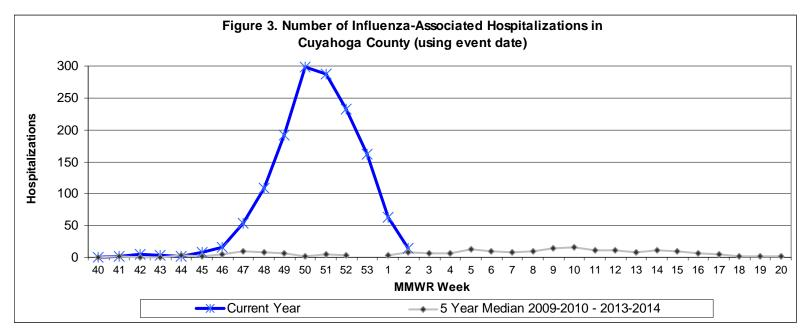
Descriptions of data sources used to complete the weekly influenza write-up can be found on the last page of this report.

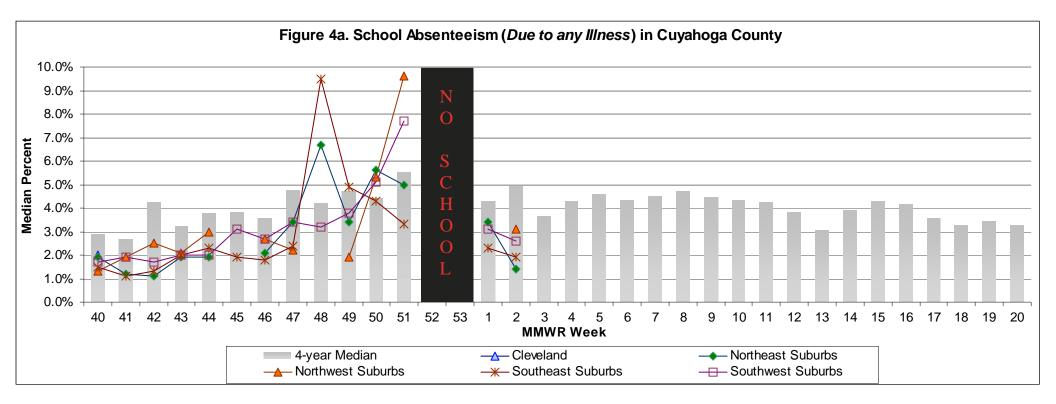
#### Additional Influenza Activity Links

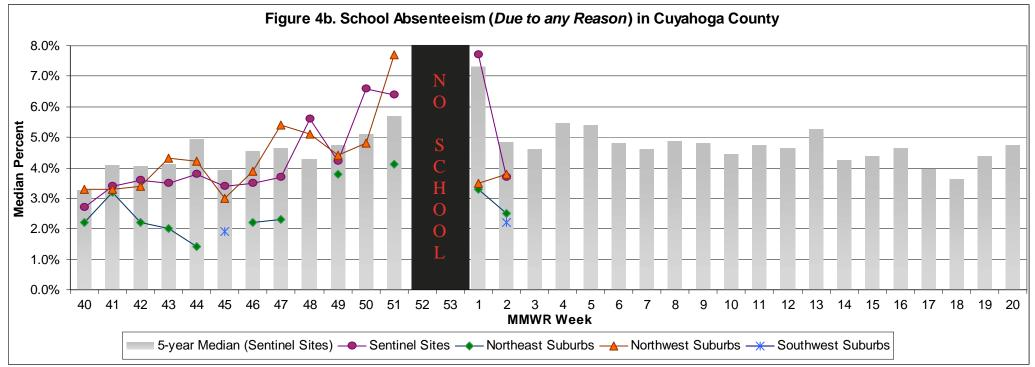
- Weekly U.S. Influenza Surveillance Report <u>http://www.cdc.gov/flu/weekly</u>
- Ohio Influenza Surveillance <u>http://www.odh.ohio.gov/features/odhfeatures/seasflu/ohfluactivity.aspx</u>
- Google flu trends <u>http://www.google.org/flutrends</u>

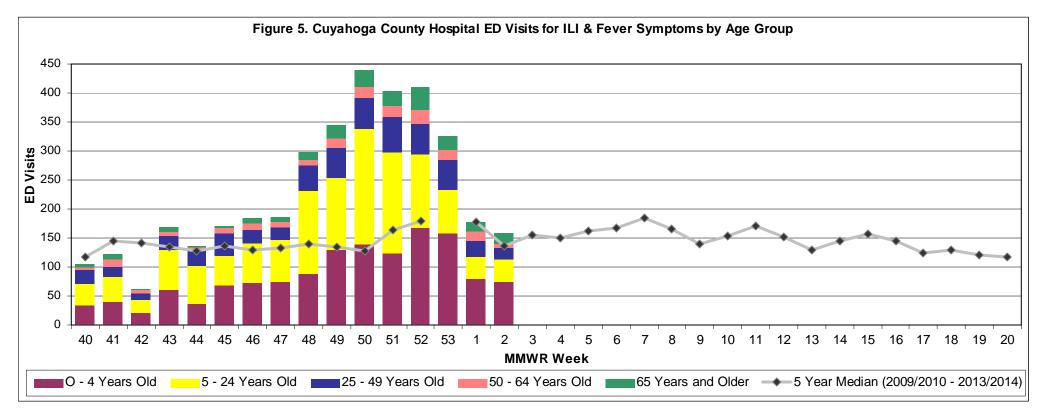


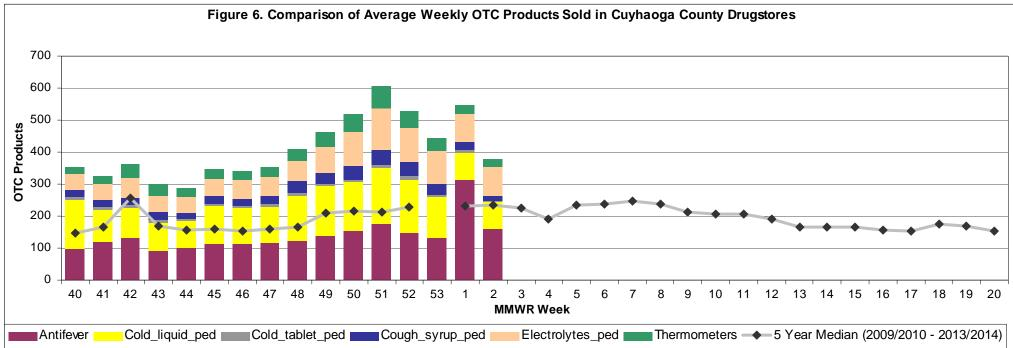


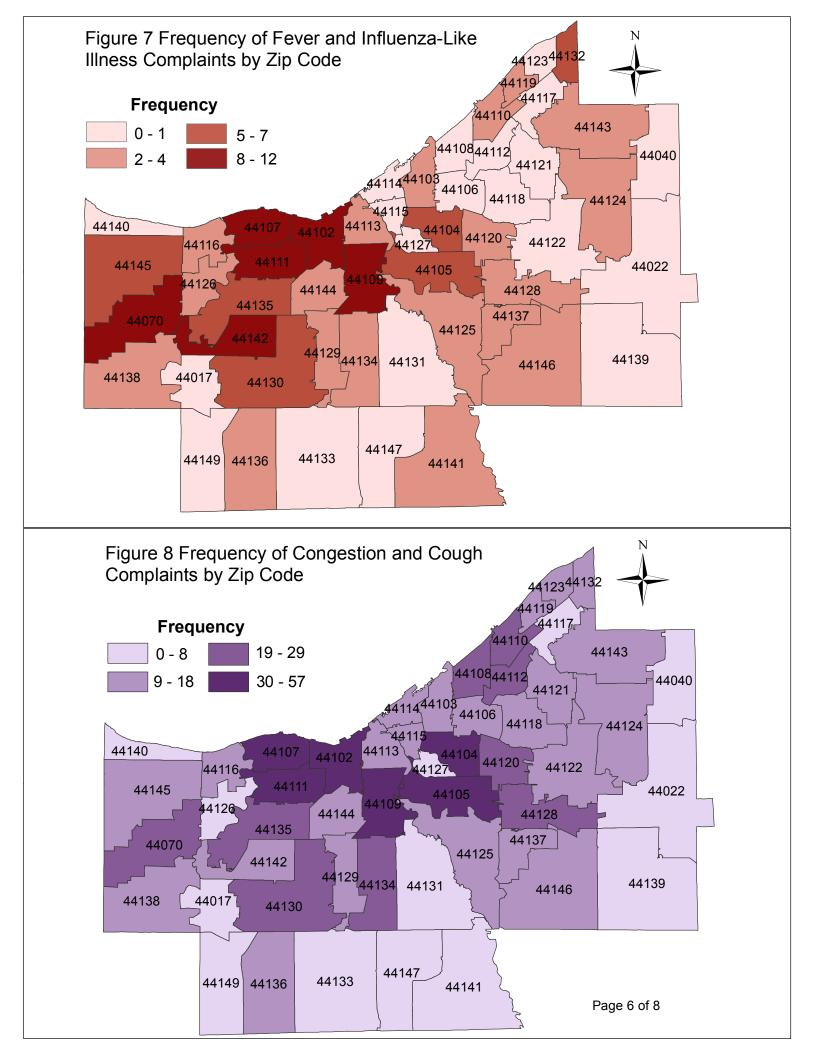


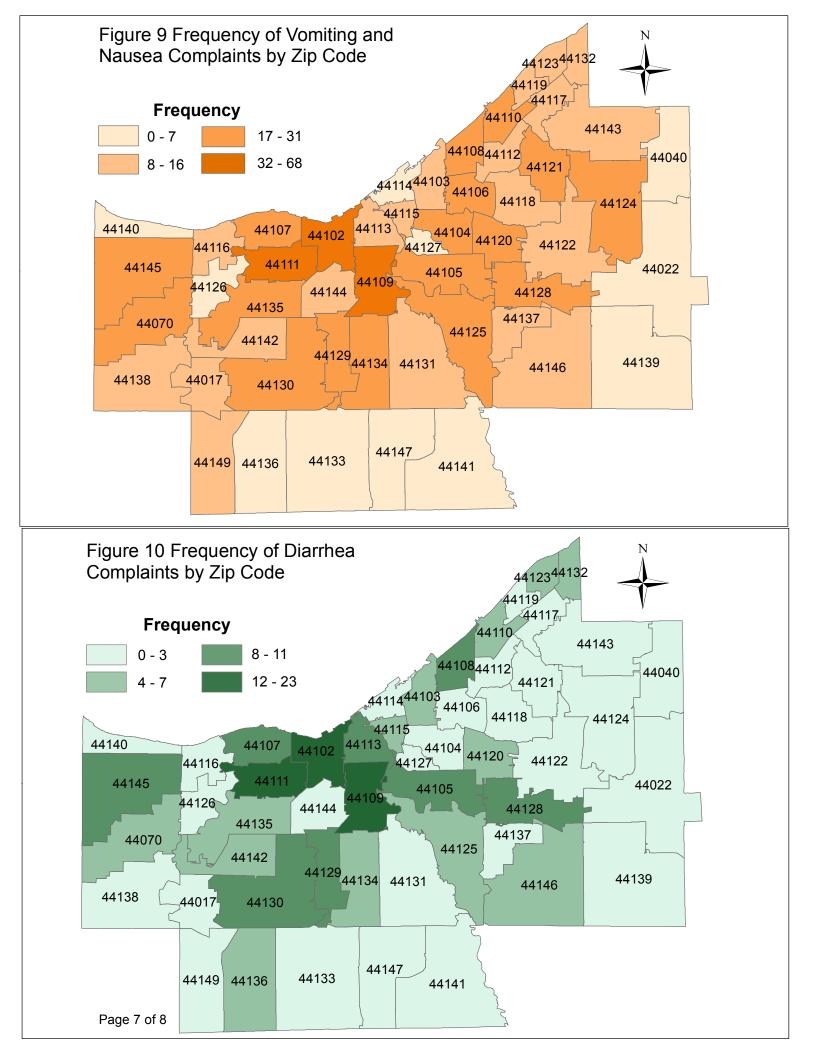












#### Sources of Influenza Surveillance Data

Six types of data sources are examined on a weekly basis to help determine the influenza activity level for Cuyahoga County:

- 1) Ohio Department of Health (ODH) Seasonal Influenza Activity Summary : The ODH influenza summary provides state-wide data . Data used from this report include: frequency of fever plus influenza-like illness (ILI) associated hospitalizations, number of influenza-associated pediatric mortalities, and number of lab-confirmed influenza cases.
  - A) **Influenza-associated Hospitalizations (ODRS):** Influenza-associated hospitalizations are reported by the Cuyahoga County Board of Health (CCBH) and hospitals using the Ohio Disease Reporting System (ODRS). Hospitalizations can be used as an indicator of the severity of illness during a particular influenza season. This condition became reportable in January 2009.
  - B) **Influenza-associated Pediatric Mortality (ODRS):** Influenza-associated pediatric mortalities are reported into ODRS by CCBH and hospital staff. Pediatric deaths can be an indicator of the severity of illness during the influenza season. This condition became reportable in 2005.
  - C) Sentinel Providers (ILINet): Sentinel providers, through the US Influenza-like Illness Surveillance Network (ILINet), collect outpatient influenza-like illness (ILI) data. ILI is defined as a fever (> 100 F), and cough *and/or* sore throat without another known cause. Providers report the total number of patients seen, by age group, on a weekly basis. Sentinel providers also submit specimens for influenza testing to the ODH laboratory throughout the influenza season. There are 3 sentinel providers enrolled in Cuyahoga County for the 2014-2015 season.
  - D) ODH Laboratory Surveillance: The Ohio Department of Health Laboratory reports the number of specimens that test positive for influenza each week. Generally, specimens are submitted by sentinel provider participants. A subset of the positive specimens is sent to CDC for further testing during the season.
- Mortality Reporting System (Cleveland's Vital Statistics): Cleveland Vital Statistics office reports on deaths that occur in 55 of 59 municipalities in Cuyahoga County (excludes Lakewood, Bedford, Euclid, & Parma) regarding pneumonia & influenza.
- 3) **ILI data (athenahealth)** "ILI estimates are based on insurance claims diagnoses, documented in athenahealth's database. athenahealth is a healthcare technology and services company for electronic health records, medical billing, patient engagement, and care coordination."
- 4) School Absenteeism data (due to illness and due to any reason): More than 50 Cuyahoga County schools provide absenteeism data for each Tuesday on the number children absent due to any illness or due to any reason as well as sentinel schools that report week absenteeism data.
- 5) National Retail Data Monitor (NRDM)-OTC Drug Purchases: The NRDM collects over-the-counter (OTC) drug sales information from Cuyahoga County chain drug stores and grocery stores. Pediatric cold products, antifever products, and thermometer sales are monitored on a weekly basis.
- 6) **Emergency Department Visits (EpiCenter):** EpiCenter collects emergency department chief complaint data from hospitals and urgent care facilities across Cuyahoga County and classifies them into symptom and syndrome categories. Chief complaints regarding fever + ILI symptoms are analyzed.