Coph Cleveland Department of Public Health CITY OF CLEVELAND INFLUENZA WATCH

November 10, 2023 MMWR Week 44 October 29th – November 4th, 2023

Week 44 Highlights

The weekly Influenza Watch summarizes the flu surveillance in the City of Cleveland. The metrics in this report include the number and percentage of emergency department visits for influenza-like illness, confirmed hospitalizations for the flu, and the deaths each week due to pneumonia and influenza.

- This week, flu activity is classified as "Low"
- 7.04% of the 270 deaths reported were due to pneumonia. No influenza deaths were reported this week and there have been no influenza deaths so far this season.
- There were not any confirmed cases of influenza-associated hospitalization reported this week.
- 1.59% of emergency department visits were for flu-like illness

Flu Intensity: Low



Seasonal Flu Intensity

Oct Nov				Dec				Jan			Feb			Mar				Apr				May										
40	41	42	43	44	45	46	47	48	49	50	51	52	1	2	3	4	5	6	7	8	9	10	11	12	13	14	15	16	17	18	19	20

COVID-19 & Influenza (Flu) Intensity Indicators	This Week n (%)	Activity Compared to Last Week	Season Total n (%)			
Emergency Department visits for Influenza-Like Illnesses	61 (1.59%)	-0.10%	302 (1.50%)			
Confirmed Influenza Hospitalizations [¥]	0	-	0			
Confirmed COVID-19 Hospitalizations	3	-4	33			
Pneumonia- & Influenza-Related Deaths	19 (7.04%)	+2.43%	61 (4.10%)			

*Deaths represent all deaths for Cuyahoga County. All other data presented are City of Cleveland-specific Data are preliminary and subject to change as more information is gained. The three indicators for calculating the intensity thresholds are based <u>on 2017 methodology from the Centers for Disease Control and Prevention.</u>

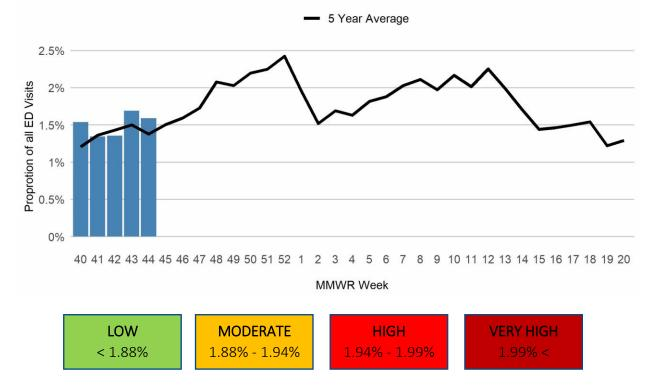
Office of Epidemiology & Population Health Cleveland Department of Public Health 75 Erieview Plaza, Floor 3 Cleveland, Ohio 44114 Office: 216-664-6298 Fax: 216-664-6159

Ceveland Department of Public Health CITY OF CLEVELAND

November 10, 2023 MMWR Week 44 October 29th – November 4th, 2023

Influenza-Like Illnesses

Influenza ED Visits 2023-2024 by Week



The proportion of Emergency Room visits for influenza-like illnesses is under the low threshold and lower than the 5-years average. This week 54% of visits were among females. Regarding race and ethnicity, 26% of visits were Black or African American individuals; 25% were among White individuals; and 44% of visits were among other racial groups. A little less than half (44%) of visits were among Hispanic or Latin individuals. The median age this week is 6 years.

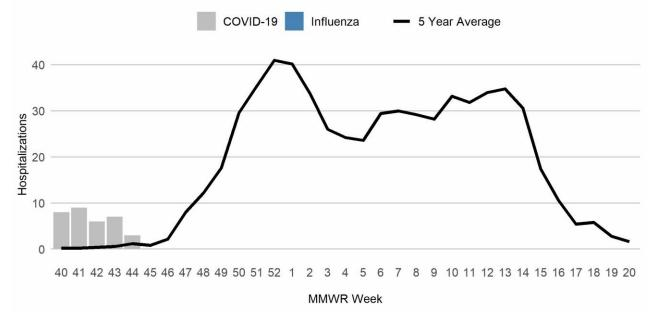
Data Source: Health Monitoring Systems: EpiCenter 3.5.18. Data extracted on 11/07/2023. Low, Moderate, and High intensity thresholds are defined as the 50%, 90%, and 99% Confidence Intervals, respectively, based on the 5-Year Average of previous seasons

Office of Epidemiology & Population Health Cleveland Department of Public Health 75 Erieview Plaza, Floor 3 Cleveland, Ohio 44114 Office: 216-664-6298 Fax: 216-664-6159

CITY OF CLEVELAND INFLUENZA WATCH

Influenza or COVID-19-Associated Hospitalizations

Influenza and COVID-19 Hospitalizations 2023-2024 by Week



There was not an influenza-associated hospitalization (IAH) this reporting week. Since the end of the 2022-2023 flu season there has been three influenza-associated hospitalizations; the last of which was during the last week of September. All three of these hospitalizations have been among Cleveland residents under 65 years of age. COVID-19 has accounted for more hospitalizations so far this fall. COVID-19 hospitalizations have decreased starting from the second week of October, and there were three during the reporting week; all of which were among Cleveland residents over 70 years of age.

Data Source: Ohio Department of Health: Ohio Disease Reporting System. Data extracted on 11/07/2023. Data are preliminary and subject to change as more information is gained.

Low, Moderate, and High intensity thresholds are defined as the 50%, 90%, and 99% Confidence Intervals, respectively, based on the 5-Year Average of previous seasons.

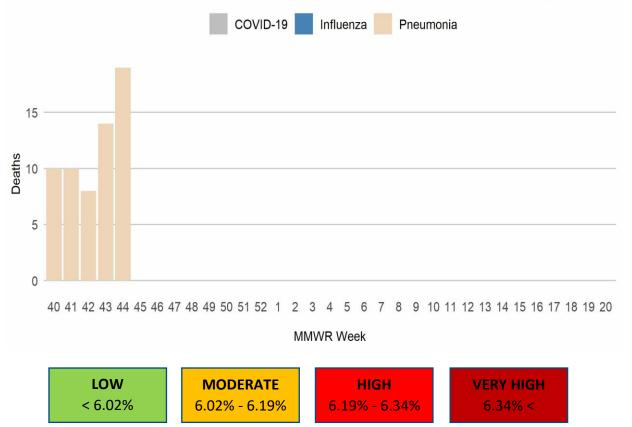
Office of Epidemiology & Population Health Cleveland Department of Public Health 75 Erieview Plaza, Floor 3 Cleveland, Ohio 44114 Office: 216-664-6298 Fax: 216-664-6159

Cleveland Department of Public Health

CITY OF CLEVELAND INFLUENZA WATCH

Pneumonia- & Influenza-Associated Deaths*

Influenza, COVID-19, and Pneumonia Deaths 2023-2024 by Week



There have been 19 deaths this reporting week due to pneumonia or influenza-related illnesses (P&I). The proportion of P&I deaths is above *very high* threshold this week. This week, the data shows there was not an influenza or COVID-19-related death. The majority P&I deaths that occurred this season were among individuals aged 45 years and older.

Data Source: Cleveland Department of Public Health Department of Vital Statistics. Data compiled on 11/07/2023. Data are preliminary and subject to change as more information is gained.

*Deaths represent all deaths for Cuyahoga County. All other data presented are City of Cleveland-specific.

Low, Moderate, and High intensity thresholds are defined as the 50%, 90%, and 99% Confidence Intervals, respectively, based on the 5-Year Average of previous seasons.

Office of Epidemiology & Population Health Cleveland Department of Public Health 75 Erieview Plaza, Floor 3 Cleveland, Ohio 44114 Office: 216-664-6298 Fax: 216-664-6159

Cleveland Department of Public Health