Bi-Weekly Drug Related ER Visits Report

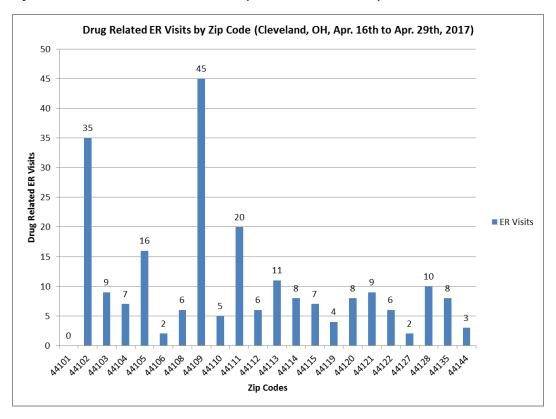


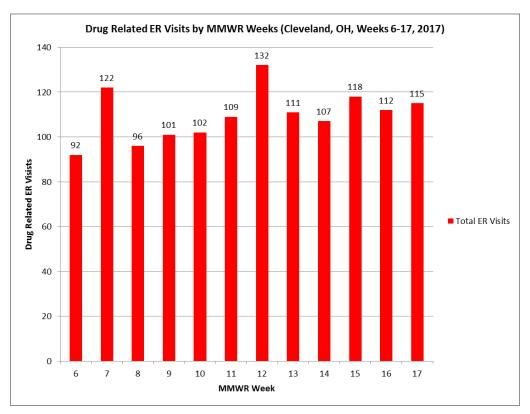
Total Number of Drug Related ER Visits in Cleveland (Bi-Weekly total): 227

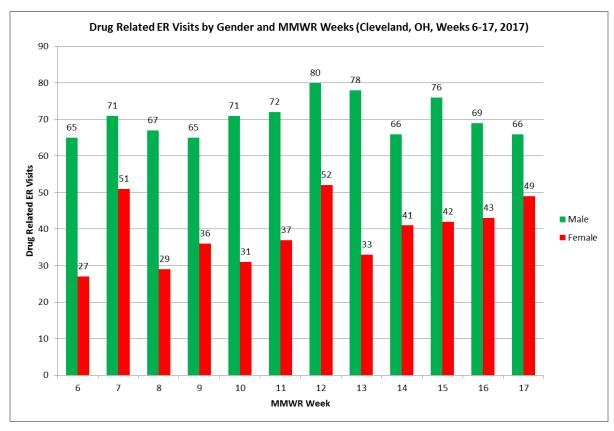
Total Number of Drug Related ER Visits in Cleveland (Year-to-Date): 1758

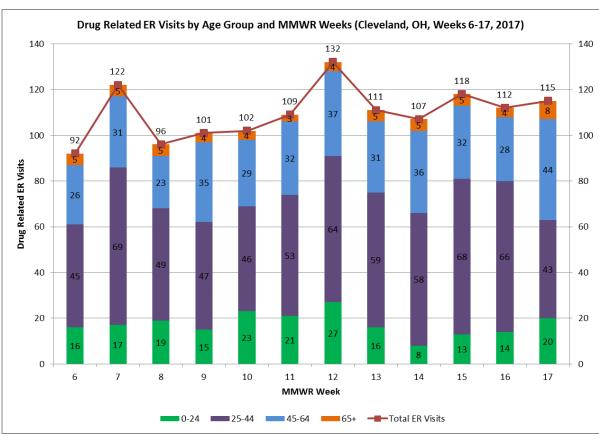
MMWR Weeks Examined: 2/5/17-4/29/17 (MMWR Weeks 6-17)

Bi-Weekly Dates Examined: 4/16/17-4/29/17 (MMWR Weeks 16-17)









Data Source: EpiCenter 3.5.6

Version Date: 5.1.2017

EpiCenter data looks for key words or abbreviations including the following: drug abuse, overdose, heroin, detox, drug injection, withdrawal, drug use, substance abuse, OD, and alcohol abuse.

Drug related ER visits data is representative of patient visits to emergency rooms and urgent cares among those who reside in Cleveland, Ohio. The zip codes used for this report fully contain or overlap with the City of Cleveland. Graphs containing MMWR Weeks examine the most recent 12 weeks of data.