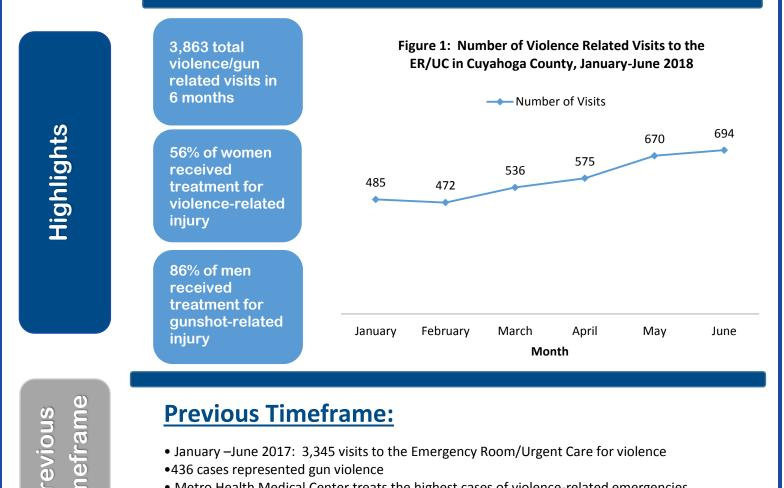
## **CITY OF CLEVELAND EpiCenter Violence Report Cleveland Department of Public Health**

The purpose of the quarterly EpiCenter Violence Surveillance Report is to summarize violence-related visits to Emergency Room (ER) and Urgent Care (UC) facilities in Cuyahoga County and the City of Cleveland. Please note that reported quarterly data are preliminary and may change due to delayed submissions.

**Report Contents** Page 1: Violence Related Visits Page 2: Report Summary Page 3-7: Graphs and Maps Page 8: Contact Information

# Violence and Gun Related Visits to the Emergency Room and Urgent Care in Cuyahoga County, January to June 2018

This surveillance report presents aggregate violence and gun violence data from the Health Monitoring System (HMS) EpiCenter platform.



- January –June 2017: 3,345 visits to the Emergency Room/Urgent Care for violence
- 436 cases represented gun violence
- Metro Health Medical Center treats the highest cases of violence-related emergencies



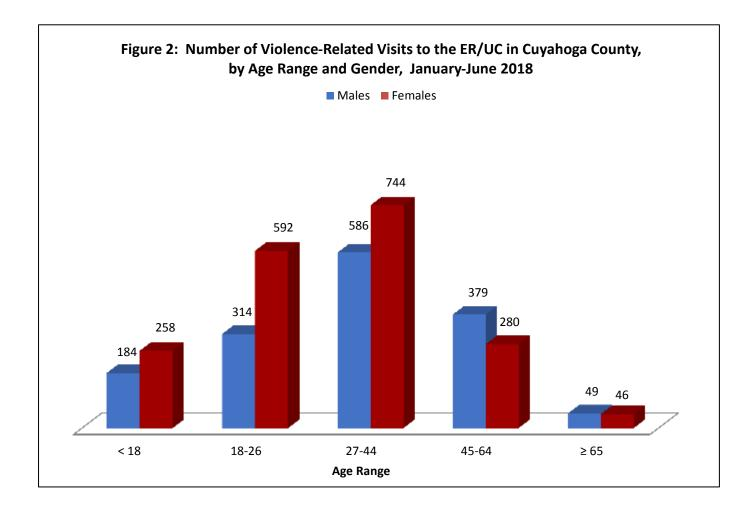
#### Summary

- For the months of January June 2018, there were a total of 3,863 visits to the Emergency Room (ER) and Urgent Care (UC) for violence (n = 3, 432) and gunshot (n = 431) related care and treatment.
- Violence cases included physical assault, sexual assault, altercations and fighting, domestic partner violence, and victims of crime to name a few.
  - Of the 3,432 violence-related visits, 56% were female and 44% were male patients. The youngest cases were under a year old (n=4) and the oldest case was 97 years old. One hundred twenty-four visits were from patients aged 26, which was the largest single age group.
  - The highest number of violence related visits occurred in June 2018 with 694 cases (20%) (Figure 1).
- Gunshot cases included gunshot wounds (GSW), accidental discharge from unspecified firearms, and grazed wounds from GSW to name a few.
  - Of the 431 gunshot related visits, 14% were female and 86% were male patients. The youngest reported patient was under a year old and the oldest patient was 118 years old. More visits occurred for patients ages 20, 22, and 27 years old with 25 (6%) cases each age.
  - The highest number of gunshot related visits occurred in May 2018 with 91 (21%) ER/UC visits.
- Metro Health Medical Center in Cleveland, OH treated the highest number of violence and gunshot related injuries with 699 (20%) and 207 (48%) visits, respectively. University Hospital Cleveland Medical Center in Cleveland, OH treated the second highest number of violence and gunshot related injuries with 459 (13%) and 58 (13%) visits, respectively.

Cases	Female	Male	Total
Violence/Assault	n= 1920 (56%)	n= 1512 (44%)	n= 3432 (89%)
GSW	n = 372 (86%)	n = 59 (14%)	n= 431 (11%)

Coph Cleveland Department of Public Health CITY OF CLEVELAND EpiCenter Violence Report

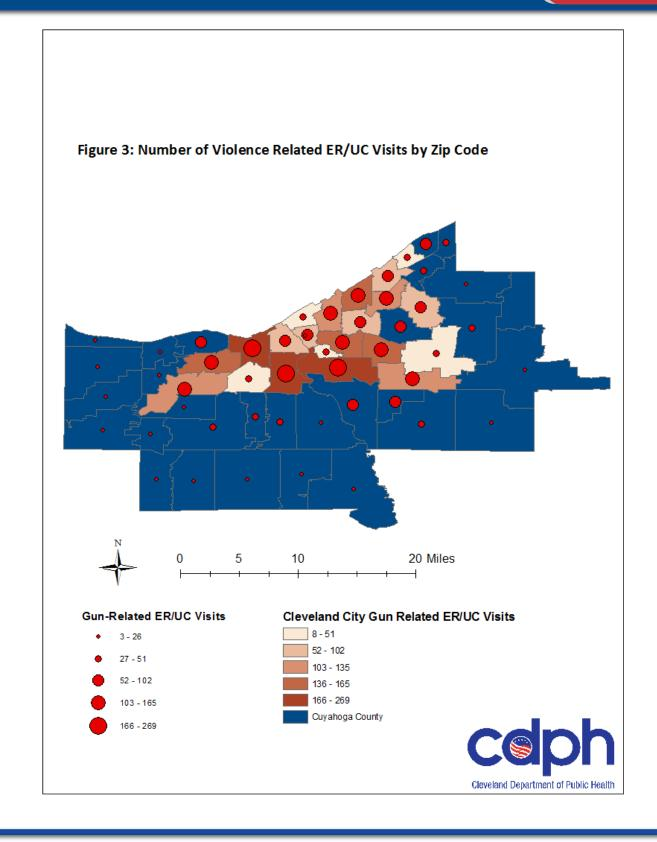
Note: Totals may change due to further laboratory findings



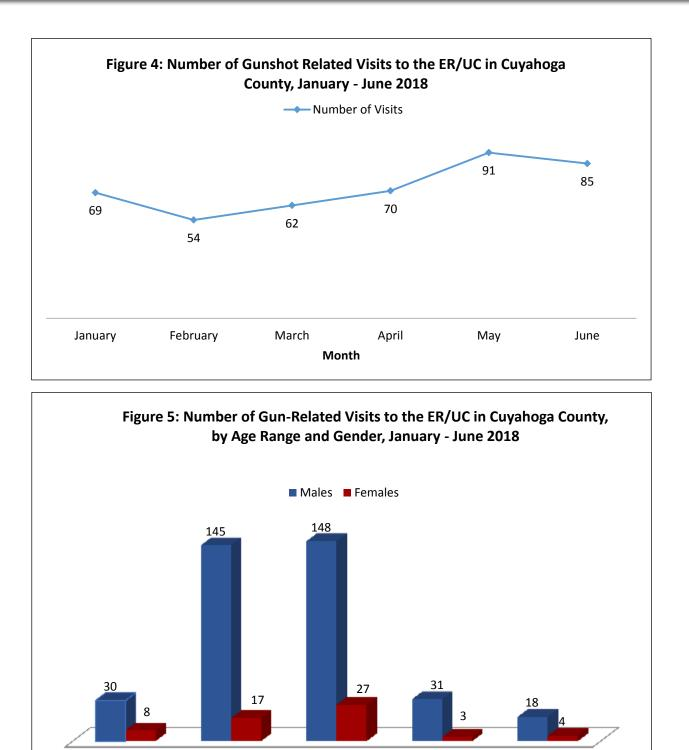
Sheena Fryerson,MPH [sfryerson@city.cleveland.oh.us] City of Cleveland Department of Public Health 75 Erieview Plaza, 3<sup>rd</sup> Floor Cleveland, Ohio 44114 Office: 216-664-4257 7/20/2018

Version 9









27-44

Age Range

45-64

≥ 65

Sheena Fryerson,MPH [sfryerson@city.cleveland.oh.us] City of Cleveland Department of Public Health 75 Erieview Plaza, 3<sup>rd</sup> Floor Cleveland, Ohio 44114 Office: 216-664-4257

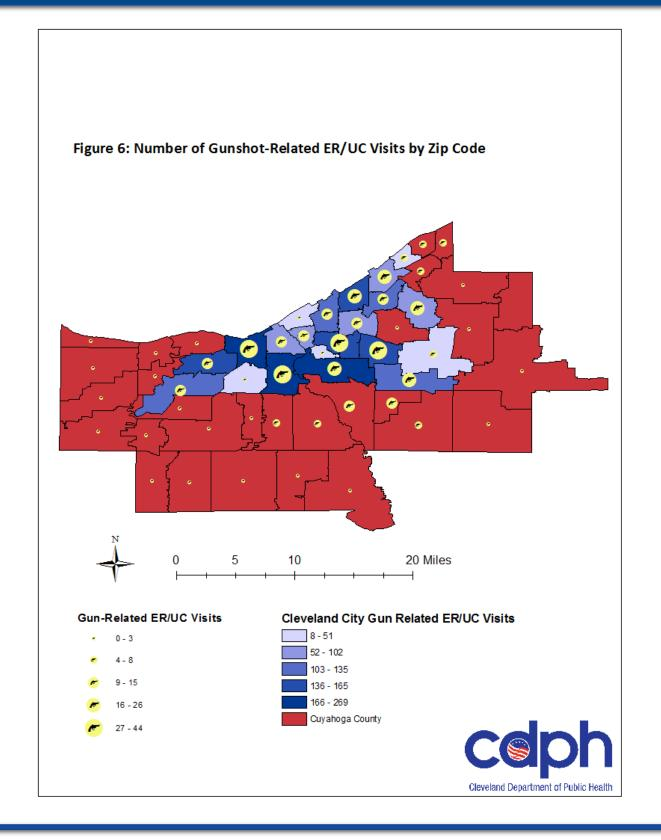
< 18

18-26

Page 5 of 8



7/20/2018 Version 9



### Table 1: Number of Violence and Gun Related Visits to the ER/UC by Zip Code

### (City of Cleveland Zip Codes highlighted in blue)

Cuyahoga County	Violence- Related Visits	Gun Violence related visits
44017	16	1
44022	4	0
44070	21	1
44101	8	1
44102	269	44
44103	135	13
44104	162	28
44105	242	26
44106	91	12
44107	95	3
44108	163	21
44109	223	32
44110	102	19
44111	165	14
44112	126	15
44113	65	10
44114	51	2
44115	98	14
44116	6	0
44117	41	4
44118	76	2
44119	44	5
44120	159	30
44121	74	18
44122	32	5
44123	67	8

Cuyahoga County	Violence- Related Visits	Gun Violence related visits
44124	29	1
44125	67	15
44126	16	0
44127	41	3
44128	125	19
44129	37	1
44130	44	3
44131	18	8
44132	45	7
44133	15	1
44134	49	4
44135	118	15
44136	18	1
44137	81	14
44138	20	3
44139	7	0
44140	3	0
44141	4	0
44142	19	0
44143	26	1
44144	41	1
44145	16	0
44146	47	4
44147	6	0
44149	5	0



### Method, Source and Contact Information

#### Methods

Data from the Ohio Department of Health Epicenter Surveillance System was used to extract violence and gunshot data from January to June 2018. SAS<sup>®</sup> Enterprise Guide Statistical Software was used to conduct descriptive statistics and ArcMap (ArcGIS Desktop) was used to symbolize place of residence of cases by zip code.

These numbers do not reflect all gunshot and violence data for Cuyahoga County. Please note that reported quarterly data are preliminary and may change due to delayed submissions.

For questions regarding this EpiCenter Surveillance Report, please call Sheena Fryerson at 216-664-4257 or <u>mailto:sfryerson@city.cleveland.oh.us</u>

Sources: Health Monitoring Systems (HMS) EpiCenter https://www.hmsinc.com/service/epicenter.html